Approximate Summaries for Why and Why-not Provenance

Seokki Lee
Illinois Institute of Technology
slee195@hawk.iit.edu

Bertram Ludäscher University of Illinois, Urbana-Champaign Iudaesch@illinois.edu

2332

modern view

Boris Glavic
Illinois Institute of Technology
bglavic@iit.edu

ABSTRACT

Why and why-not provenance have been studied extensively in recent years. However, why-not provenance and — to a lesser degree — why provenance can be very large, resulting in severe scalability and usability challenges. We introduce a novel approximate summarization technique for provenance to address these challenges. Our approach uses patterns to encode why and why-not provenance concisely. We develop techniques for efficiently computing provenance summaries that balance informativeness, conciseness, and completeness. To achieve scalability, we integrate sampling techniques into provenance capture and summarization. Our approach is the first to both scale to large datasets and generate comprehensive and meaningful summaries.

PVLDB Reference Format:

Seokki Lee, Bertram Ludäscher, Boris Glavic. Approximate Summaries for Why and Why-not Provenance. *PVLDB*, 13(6): 912-924, 2020.

DOI: https://doi.org/10.14778/3380750.3380760

1. INTRODUCTION

Provenance for relational queries [10] explains how results of a query are derived from the query's inputs. In contrast, why-not provenance explains why a query result is missing. Specifically, instance-based [11] why-not provenance techniques determine which existing and missing data from a query's input is responsible for the failure to derive a missing answer of interest. In prior work, we have shown how why and why-not provenance can be treated uniformly for first-order queries using non-recursive Datalog with negation [16] and have implemented this idea in the PUG system [18, 19]. Instance-based why-not provenance techniques either (i) enumerate all potential ways of deriving a result (all-derivations approach) or (ii) return only one possible, but failed, derivation or parts thereof (single-derivation approach). For instance, Artemis [12], Huang et al. [13], and PUG [20, 18, 19] are all-derivations approaches while the Y! system [33, 32] is a single-derivation approach.

This work is licensed under the Creative Commons Attribution-NonCommercial-NoDerivatives 4.0 International License. To view a copy of this license, visit http://creativecommons.org/licenses/by-nc-nd/4.0/. For any use beyond those covered by this license, obtain permission by emailing info@vldb.org. Copyright is held by the owner/author(s). Publication rights licensed to the VLDB Endowment.

Proceedings of the VLDB Endowment, Vol. 13, No. 6 ISSN 2150-8097.

DOI: https://doi.org/10.14778/3380750.3380760

 $r_1: \mathtt{AL}(N,R) := \mathtt{L}(I,N,T,R, \mathsf{queen anne},E), \mathtt{A}(I, \mathsf{2016-11-09},P)$

Listing (input)									
Id	Name	Ptype	Rtype	NGroup	Neighbor				
8403	central place	apt	shared	queen anne	east				
9211	plum	apt	entire	ballard	$_{ m adams}$				
2445	cozy homebase	house	private	queen anne	west				
8575	near SpaceNeedle	apt	shared	queen anne	lower				
4947	seattle couch	condo	shared	downtown	first hill				

2332 modern view				⊃ VV	nouse	CHUI	ı e	quee	ii aiiiie	west			
	Availa	bility (i	npı	ıt)	AvailableListings (output)								
Id Date 9211 2016-11-		te		Price		Name Rtyp							
		11-0	9	130	cozy homebase priva					ate			
2445 2016-			11-0	9	45		mo	dern	view	ent	ire		
2332 2016-		11-0	9	350	_								
	4947 2016-11-1		10	40									
	Attribute Id Name				Ptype	Rtype	NC	Group	Neighbor	Date	Price		
	#Distinct	Values	6	6	3	3		3	5	2	4		

Figure 1: Example Airbnb database and query

Example 1. Fig. 1 shows a sample of a real-world dataset recording Airbnb (bed and breakfast) listings and their availability. Each Listing has an id, name, property type (Ptype), room type (Rtype), neighborhood (Neighbor), and neighborhood group (NGroup). The neighborhood groups are $larger\ areas\ including\ multiple\ neighborhoods.\ {\tt Availability}$ stores ids of listings with available dates and a price for each date. We refer to this sample dataset as S-Airbnb and the full dataset as F-Airbnb (https://www.kaggle.com/ airbnb/seattle). Bob, an analyst at Airbnb, investigates a customer complaint about the lack of availability of shared $rooms \ on \ 2016-11-09 \ in \ Queen \ Anne \ (NGroup = queen \ anne).$ He first uses Datalog rule r_1 from Fig. 1 to return all listings (names and room types) available on that date in Queen Anne. The query result confirms the customer's complaint, since none of the available listings are shared rooms. Bob now needs to investigate what led to this missing result.

We refer to such questions as provenance questions. A provenance question is a tuple with constants and placeholders (upper-case letters) which specify a set of (missing) answers the user is interested in (all answers that agree with the provenance question on constant values). For example, Bob's question can be written as AL(N, shared). All-derivations approaches like PUG explain the absence of shared rooms by enumerating all derivations of missing answers that match Bob's question. That is, all possible bindings of the variables of the rule r_1 to values from the active domain (the values that exist in the database) such that R is bound to shared and the tuple produced by the grounded rule is missing. While this explains why shared rooms are unavailable

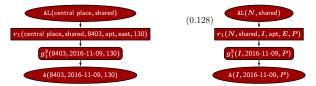
(any tuple with R= shared), the number of possible bindings can be prohibitively large. Consider our toy example S-Airbnb dataset. Let us assume that only values from the active domain of each attribute are considered for a variable bound to this attribute to avoid nonsensical derivations, e.g., binding prices to names. The number of distinct values per attribute are shown on the bottom of Fig. 1. Under this assumption, there are $6 \cdot 6 \cdot 3 \cdot 5 \cdot 4 = 2160$ possible ways to derive missing results matching AL(N, shared). For the full dataset F-Airbnb, there are $\sim 15 \cdot 10^{12}$ possible derivations.

Example 2. Continuing with Ex. 1, assume that Bob uses PUG [18] to compute an explanation for the missing result AL(N, shared). A provenance graph fragment is shown in Fig. 2a. This type of provenance graph connects rule derivations (box nodes) with the tuples (ovals) they are deriving, rule derivations to the goals in their body (rounded boxes), and goals to the tuples that justify their success or failure. Nodes are colored red/green to indicate failure/success (qoal and rule nodes) or absence/existence (tuple nodes). For S-Airbnb, the graph produced by PUG consists of all 2160 failed derivations of missing answers that match AL(N, shared). The fragment shown in Fig. 2a encodes one of these derivations: The shared room of the existing listing Central Place (Id 8403) is not available on 2016-11-09 at a price of \$130, explaining that this derivation fails because the tuple (8403, 2016-11-09, 130) does not exist in the relation Availability (the second goal failed).

Single-derivation approaches address the scalability issue of why-not provenance by only returning a single derivation (or parts thereof). However, this comes at the cost of incompleteness. For instance, a single-derivation approach may return the derivation shown in Fig. 2a. However, such an explanation is not sufficient for Bob's investigation. What about other prices for the same listing? Do other listings from this area have shared rooms that are not available for this date or do they simply not have shared rooms? A single derivation approach cannot answer such questions since it only provides one out of a vast number of failed derivations (or even only a sufficient reason for a derivation to fail as in [33, 32]). For S-Airbnb, no shared rooms are available in Queen Anne on Nov 9th, 2016 because: (i) all the existing shared rooms of apartments (listings 8403 and 8575) in Queen Anne are not available on the requested date and (ii) no listings in the West Queen Anne neighborhood (listings 2445 and 2332) have shared rooms. Thus, returning only one derivation is insufficient for justifying the missing answer as only the collective failure of all possible derivations explains the missing answer.

Summarizing Provenance. In this paper, we present a novel approach that overcomes the drawbacks of both approaches. Specifically, we efficiently create summaries that compactly represent large amounts of provenance information. We focus on the algorithmic and formal foundation of this method as well as its experimental evaluation (we demonstrated a GUI frontend in [19] and our vision in [22]).

Example 3. Our summarization approach encodes sets of nodes from a provenance graph using "pattern nodes", i.e., nodes with placeholders. A possible summary for $\mathtt{AL}(N,$



(a) Partial provenance graph (b) Provenance summary Figure 2: Explanations for the missing results AL(N, shared)

shared) is shown in Fig. 2b. The graph contains a rule pattern node $r_1(N, \mathsf{shared}, I, \mathsf{apt}, E, P)$. N, I, E, and P are placeholders. For each such node, our approach reports the amount of provenance covered by the pattern (shown to the left of nodes). This summary provides useful information to Bob: all shared rooms of apartments in Queen Anne are not available at any price on Nov 9th, 2016 (their ids are not in relation Availability). Over F-Airbnb, $\sim 12.8\%$ of derivations for AL(N, shared) match this pattern.

The type of patterns we are using here can also be modeled as selection queries and has been used to summarize provenance [31, 25] and for explanations in general [8, 9].

Selecting Meaningful Summaries. The provenance of a (missing) answer can be summarized in many possible ways. Ideally, we want provenance summaries to be concise (small provenance graphs), complete (covering all provenance), and informative (providing new insights). We define informativeness as the number of constants in a pattern that are not enforced by the user's question. The intuition behind this definition is that patterns with more constants provide more detailed information about the data accessed by derivations. Finding a solution that optimizes all three metrics is typically not possible. Consider two extreme cases: (i) any provenance graph is a provenance summary (one without placeholders). Provenance graphs are complete and informative, but not concise; (ii) at the other end of the spectrum, an arbitrary number of derivations of a rule r can be represented as a single pattern with only placeholders resulting in a maximally concise summary. However, such a summary is not informative since it only contains placeholders. We design a summarization algorithm that returns a set of up to k patterns (guaranteeing conciseness) optimizing for a combination of completeness and informativeness. The rationale behind this approach is to ensure that summaries are covering a sufficient fraction of the provenance and at the same time provide sufficiently detailed information.

Efficient Summarization. While summarization of provenance has been studied in previous work, e.g., [2, 34], for why-not provenance we face the challenge that it is infeasible to generate full provenance as input for summarization. For instance, there are $\sim 15 \cdot 10^{12}$ derivations of missing answers matching Bob's question if we use the F-Airbnb dataset. We overcome this problem by (i) integrating summarization with provenance capture and (ii) developing a method for sampling rule derivations from the why-not provenance without materializing it first. Our sampling technique is based on the observation that the number of missing answers is typically significantly larger than the number of existing answers. Thus, to create a sample of the why-not provenance of missing answers matching a provenance question, we can randomly generate derivations that match the provenance question. We, then, filter out derivations for

¹We deliberately use the term placeholder and not variable to avoid confusion with the variables of a rule.

existing answers. This approach is effective, because a randomly generated derivation is much more likely to derive a missing than an existing answer. While sampling is necessary for performance, it is not sufficient. Even for relatively small sample sizes, enumerating all possible sets of candidate patterns and evaluating their scores to find the set of size up to k with the highest score is not feasible. We introduce several heuristics and optimizations that together enable us to achieve good performance. Specifically, we limit the number of candidate patterns, approximate the completeness of sets of patterns over our sample, and exploit provable upper and lower bounds for the score of candidate pattern sets when ranking such sets.

Contributions. To the best of our knowledge, we are the first to address both the usability and scalability (computational) challenges of why-not provenance through summaries. Specifically, we make the following contributions:

- Using patterns, we generate meaningful summaries for the why and why-not provenance of unions of conjunctive queries with negation and inequalities (UCQ^{¬<}).
- We develop a summarization algorithm that applies sampling during provenance capture and avoids enumerating full why-not provenance. Our approach outsources most computation to a database system.
- We experimentally compare our approach with a singlederivation approach and Artemis [12] and demonstrate that it efficiently produces high-quality summaries.

The remainder of this paper is organized as follows. We cover preliminaries in Sec. 2 and define the provenance summarization problem in Sec. 3. We present an overview of our approach in Sec. 4 and, then, discuss sampling, pattern candidate generation, and top-k summary construction (Sec. 5 to 8). We present experiments in Sec. 9, discuss related work in Sec. 10, and conclude in Sec. 11.

2. BACKGROUND

2.1 Datalog

A Datalog program Q consists of a finite set of rules $r: \mathbb{R}(\overline{X}):=g_1(\overline{X_1}), \ldots, g_m(\overline{X_n})$ where $\overline{X_j}$ denotes a tuple of variables and/or constants. $R(\overline{X})$ is the head of the rule, denoted as head(r), and $g_1(\overline{X_1}), \ldots, g_m(\overline{X_n})$ is the body (each $g_i(\overline{X_j})$ is a goal). We use vars(r) to denote the set of variables in r. The set of relations in the schema over which Qis defined is referred to as the extensional database (EDB), while relations defined through rules in Q form the intensional database (IDB), i.e., the heads of rules. All rules rof Q have to be safe, i.e., every variable in r must occur in a positive literal in r's body. Here, we consider union of conjunctive queries with negation and comparison predicates (UCQ^{¬<}). Thus, all rules of a query have the same head predicate and goals in the body are either literals, i.e., atoms $L(\overline{X_j})$ or their negation $\neg L(\overline{X_j})$, or comparisons of the form $a \diamond b$ where a and b are either constants or variables and $\diamond \in \{<, \leq, \neq, \geq, >\}$. For example, considering the Datalog rule r_1 from Fig. 1, head (r_1) is AL(N,R) and $vars(r_1)$ is $\{I, N, T, R, E, P\}$. The rule is safe since all head variables occur in the body and all goals are positive.

The active domain adom(D) of a database D (an instance of EDB relations) is the set of all constants that appear in D. We assume the existence of a universal domain of values $\mathbb D$ which is a superset of the active domain of every database. The result of evaluating Q over D, denoted as

Q(D), contains all IDB tuples Q(t) for which there exists a successful rule derivation with head Q(t). A derivation of r is the result of applying a valuation $\nu : \mathsf{vars}(r) \to \mathbb{D}$ which maps the variables of r to constants such that all comparisons of the rule hold, i.e., for each comparison $\psi(\overline{Y})$ the expression $\psi(\nu(\overline{Y}))$ evaluates to true. Note that the set of all derivations of r is independent of D since the constants of a derivation are from \mathbb{D} . Let \overline{c} be a list of constants from \mathbb{D} , one for each variable of r. We use $r(\overline{c})$ to denote the rule derivation that assigns constant c_i to variable X_i in r. Note that variables are ordered by the position of their first occurrence in r, e.g., the variable order for r_1 (Fig. 1) is (N, R, I, T, E, P). A rule derivation is successful (failed) if all (at least one of) the goals in its body are successful (failed). A positive/negative literal goal is successful if the corresponding tuple exists/does not exist. A missing answer for Q and D is an IDB tuple Q(t) for which all derivations failed. For a given D and r, we use $D \models r(\overline{c})$ to denote that $r(\bar{c})$ is successful over D. Typically, as mentioned in Sec. 1, not all failed derivations constructed in this way are sensible, e.g., a derivation may assign an integer to an attribute of type string. We allow users to control which values to consider for which attribute (see [18, 20]). For simplicity, however, we often assume a single universal domain \mathbb{D} .

2.2 Provenance Model

We now explain the provenance model introduced in Ex. 2. As demonstrated in [20], this provenance model is equivalent to the provenance semiring model for positive queries [10] and to its extension for first-order (FO) formula [26]. In our model, existing IDB tuples are connected to the successful rule derivations that derive them while missing tuples are connected to all failed derivations that could have derived them. Successful derivations are connected to successful goals. Failed derivations are only connected to failed goals (which justify the failure). Nodes in provenance graphs carry two types of labels: (i) a label that determines the node type (tuple, rule, or goal) and additional information, e.g., the arguments and rule identifier of a derivation, and (ii) a label indicating success/failure. We encode (ii) as colors in visualizations of such graphs. As shown in [18], provenance in this model can equivalently be represented as sets of successful and failed rule derivations as long as the success/failure state of goals are known.

DEFINITION 1. Let r be a Datalog rule $\mathbb{Q}(\overline{X}) := \mathbb{R}_1(\overline{X_1}), \ldots$, $\mathbb{R}_1(\overline{X_l}), \neg \mathbb{R}_{1+1}(\overline{X_{l+1}}), \ldots, \neg \mathbb{R}_{\mathbb{m}}(\overline{X_n}), \psi(\overline{Y_1}), \ldots, \psi(\overline{Y_k})$ where each ψ_i is a comparison. Let D be a database. An annotated derivation $d = r(\overline{c}) - (\overline{g})$ of r consists of a list of constants \overline{c} and a list of goal annotations $\overline{g} = (g_1, \ldots, g_m)$ such that (i) $r(\overline{c})$ is a rule derivation, and (ii) $g_i = T$ if $i \leq l \wedge D \models R_i(\overline{c_i})$ or $i > l \wedge D \not\models R_i(\overline{c_i})$ and $g_i = F$ otherwise.

An example failed annotated derivation of rule r_1 (Fig. 1) is $d_1 = r_1$ (central place, shared, 8403, apt, east, 130) -(T, F) from Fig. 2a. That is, while A(8403, 2016-11-09, 130) failed, L(8403, central place, apt, shared, queen anne, east) is successful. Using annotated derivations, we can explain the existence or absence of a (set of) query result tuple(s). We use $\mathcal{A}(Q, D, r)$ to denote all annotated derivations of rule r from Q according to D, $\mathcal{A}(Q, D)$ to denote $\bigcup_{r \in Q} \mathcal{A}(Q, D, r)$, and $\mathcal{A}(Q, D, t)$ to denote the subset of $\mathcal{A}(Q, D)$ with head Q(t). Note that by definition, valuations that violate any comparison of a rule are not considered to be rule derivations.

We now define provenance questions (PQ). Through the type of a PQ (WHY or WHYNOT), the user specifies whether she is interested in missing or existing results. In addition, the user provides a tuple t of constants (from $\mathbb D$) and placeholders to indicate what tuples she is interested in. We refer to such tuples as pattern tuples (p-tuples) for short) and use bold font to distinguish them from tuples with constants only. We use capital letters to denote placeholders and variables, and lowercase to denote constants. We say a tuple t matches a p-tuple t, written as $t \not\prec t$, if we can unify t with t by applying a valuation ν that substitutes placeholders in t with constants from $\mathbb D$ such that $\nu(t) = t$, e.g., $\mathrm{AL}(\mathrm{plum}, \mathrm{shared}) \not\prec \mathrm{AL}(N, \mathrm{shared})$ using $\nu \coloneqq N \to \mathrm{plum}$. The provenance of all existing (missing) tuples matching t constitutes the answer of a WHY (WHYNOT) PQ.

DEFINITION 2 (PROVENANCE QUESTION). Let Q be a query. A provenance question Φ over Q is a pair (t, type) where t is a p-tuple and $type \in \{Why, Whynot\}$.

Bob's question from Ex. 1 can be written as $\Phi_{bob} = (t_{bob}, Whynot)$ where $t_{bob} = AL(N, shared)$, i.e., Bob wants an explanation for *all* missing answers where R = shared. The graph shown in Fig. 2a is part of the provenance for Φ_{bob} .

DEFINITION 3 (PROVENANCE). Let D be a database, Q an n-nary $UCQ^{-<}$ query, and t an n-nary p-tuple. We define the why and why-not provenance of t over Q and D as:

$$\operatorname{Why}(Q,D,\boldsymbol{t}) = \bigcup_{\boldsymbol{t} \mathrel{\mathrel{\mathrel{\wedge}}} \boldsymbol{t} \mathrel{\mathrel{\wedge}} \boldsymbol{t} \in Q(D)} \operatorname{Why}(Q,D,\boldsymbol{t})$$

$$Why(Q, D, t) = \{d \mid d \in \mathcal{A}(Q, D, t) \land D \models d\}$$

$$\mathrm{Whynot}(Q,D,\boldsymbol{t}) = \bigcup_{t \preccurlyeq \boldsymbol{t} \wedge t \not\in Q(D)} \mathrm{Whynot}(Q,D,t)$$

$$WHYNOT(Q, D, t) = \{d \mid d \in \mathcal{A}(Q, D, t) \land D \not\models d\}$$

The provenance $PROV(\Phi)$ of a provenance question Φ is:

$$\text{Prov}(\Phi) = \begin{cases} \text{Why}(Q, D, \boldsymbol{t}) & \textit{if } \Phi = (\boldsymbol{t}, \text{Why}) \\ \text{Whynot}(Q, D, \boldsymbol{t}) & \textit{if } \Phi = (\boldsymbol{t}, \text{Whynot}) \end{cases}$$

3. PROBLEM DEFINITION

We now formally define the problem addressed in this work: how to summarize the provenance $PROV(\Phi)$ of a provenance question Φ . For that, we introduce derivation patterns that concisely describe provenance and, then, define provenance summaries as sets of such patterns. We also develop quality metrics for such summaries that model completeness and informativeness as introduced in Sec. 1.

3.1 Derivation pattern

A *derivation pattern* is an annotated rule derivation whose arguments can be both constants and placeholders.

DEFINITION 4 (DERIVATION PATTERN). Let r be a rule with n variables and m goals and \mathbb{P} an infinite set of placeholders. A derivation pattern $p = r(\bar{e}) - (\bar{g})$ consists of a list \bar{e} of length n where $e_i \in \mathbb{D} \cup \mathbb{P}$ and \bar{g} , a list of m booleans.

Consider pattern $p_1 = r_1(N, \mathsf{shared}, I, \mathsf{apt}, E, P) - (T, F)$ for rule r_1 (Fig. 1) shown in Fig. 2b. Pattern p_1 represents the set of failed derivations matching $\mathtt{AL}(N, \mathsf{shared})$ where the listing is an apartment (apt) and for which the 1^{st} goal

succeeded (the listing exists in Queen Anne) and the 2^{nd} goal failed (the listing is not available on Nov 9th, 2016). We use p[i] to denote the *i*th argument of pattern p and omit goal annotations if they are irrelevant to the discussion.

3.2 Pattern Matches

A derivation pattern p represents the set of derivations that "match" the pattern. We define pattern matches as valuations that replace the placeholders in a pattern with constants from \mathbb{D} . In the following, we use $\mathsf{placeh}(p)$ to denote the set of placeholders of a pattern p.

DEFINITION 5 (PATTERN MATCHES). A derivation pattern $p = r(\bar{e}) - (\bar{g_1})$ matches an annotated rule derivation $d = r(\bar{c}) - (\bar{g_2})$, written as $p \preccurlyeq d$, if there exists a valuation ν : placeh $(p) \rightarrow \mathbb{D}$ such that $\nu(p) = d$ and $\bar{g_1} = \bar{g_2}$.

Consider $p_1 = r_1(N, \mathsf{shared}, I, \mathsf{apt}, E, P) - (T, F)$ and $d_1 = r_1(\mathsf{central}|\mathsf{place}, \mathsf{shared}, 8403, \mathsf{apt}, \mathsf{east}, 130) - (T, F)$ (from Fig. 2). We have $p_1 \preccurlyeq d_1$ since the valuation $N \to \mathsf{central}|\mathsf{place}, I \to 8403, E \to \mathsf{east},$ and $P \to 130 \text{ maps } p_1 \text{ to } d_1 \text{ and the goal indicators } (T, F)$ are same for p_1 and d_1 .

3.3 Provenance Summary

We call p a pattern for a p-tuple \boldsymbol{t} if p and \boldsymbol{t} agree on constants, e.g., p_1 is a pattern for $\boldsymbol{t}_{bob} = \mathtt{AL}(N, \mathtt{shared})$ since $p[2] = \boldsymbol{t}_{bob}[2] = \mathtt{shared}$. We use $\mathtt{PAT}(Q, \boldsymbol{t})$ to denote the set of all patterns for \boldsymbol{t} and Q.

DEFINITION 6 (PROVENANCE SUMMARY). Let Q be a $UCQ^{-<}$ query and $\Phi = (t, type)$ a provenance question. A provenance summary S for Φ is a subset of PAT(Q, t).

Based on the Def. 6, any subset of PAT(Q, t) is a summary. However, summaries do differ in conciseness, informativeness, and completeness. Consider a summary for Φ_{bob} consisting of $p_2 = r_1(N, \mathsf{shared}, I, T, E, P) - (T, F)$ and $p_2' = (N, \mathsf{shared}, I, T, E, P) - (F, F)$. This summary covers $PROV(\Phi_{bob})$. However, the pattern only consists of placeholders and constants from Φ_{bob} — no new information is conveyed. Pattern $p_3 = r_1(\mathsf{plum}, \mathsf{shared}, 9211, \mathsf{apt}, \mathsf{east}, 130) - (T, F)$ consists only of constants. It provides detailed information but covers only one derivation.

3.4 Quality Metrics

We now introduce a quality metric that combines completeness and informativeness. We define completeness as the fraction of $PROV(\Phi)$ matched by a pattern. For a question Φ , query Q, and database D, we use $\mathcal{M}(Q, D, p, \Phi)$ to denote all derivations in $PROV(\Phi)$ that match a pattern p:

$$\mathcal{M}(Q, D, p, \Phi) := \{d \mid d \in \text{Prov}(\Phi) \land d \preccurlyeq p\}$$

Considering the pattern p_1 from Fig. 2b and the derivation d_1 from Fig. 2a, we have $d_1 \in \mathcal{M}(r_1, D, p_1, \Phi_{bob})$.

Definition 7 (completeness). Let Q be a query, D a database, p a pattern, and Φ a provenance question. The completeness of p is defined as $cp(p) = \frac{|\mathcal{M}(Q, D, p, \Phi)|}{|\operatorname{Prov}(\Phi)|}$.

We also define *informativeness* which measures how much new information is conveyed by a pattern.

²Pattern $p_2'' = r_1(N, \text{shared}, I, T, E, P) - (F, T)$ has no matches, because non-existing listings cannot be available.

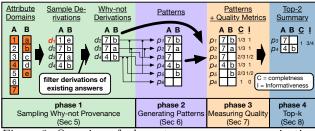


Figure 3: Overview of why-not provenance summarization

Definition 8 (Informativeness). For a pattern p and question Φ with p-tuple t, let C(p) and C(t) denote the number of constants in p and t, respectively. The informativeness info(p) of p is defined as $info(p) = \frac{C(p) - C(t)}{arity(p) - C(t)}$.

For Bob's question Φ_{bob} and pattern $p_1 = r_1(N, \text{shared}, I, \text{apt}, E, P) - (T, F)$, we have $info(p_1) = 0.2$ because $C(p_1)$ is 2 (shared and apt), $C(t_{bob})$ is 1 (shared), and $arity(p_1)$ is 6 (all placeholders and constants). We generalize completeness and informativeness to sets of patterns (summaries) as follows. The completeness of a summary S is the fraction of $PROV(\Phi)$ covered by at least one pattern from S. For patterns p_2 and p_2' from Sec. 3.3, we have $cp(\{p_2, p_2'\}) = cp(p_2) + cp(p_2') = 1$. Note that cp(S) may not be equal to the sum of cp(p) for $p \in S$ since the set of matches for two patterns may overlap. We will revisit overlap in Sec. 8. We define informativeness as the average informativeness of the patterns in S.

$$cp(\mathcal{S}) = \frac{|\bigcup_{p \in \mathcal{S}} \mathcal{M}(Q, D, p, \Phi)|}{|\operatorname{PROV}(\Phi)|} \quad info(\mathcal{S}) = \frac{\sum_{p \in \mathcal{S}} info(p)}{|\mathcal{S}|}$$

The score of a summary S is then defined as the harmonic mean of completeness and informativeness, i.e., $sc(S) = 2 \cdot \frac{cp(S) \cdot info(S)}{cp(S) + info(S)}$. We are now ready to define the top-k provenance summarization problem which, given a provenance question Φ , returns the top-k patterns for Φ wrt. sc(S).

- Input: A query Q, database D, provenance question $\Phi = (t, \mathsf{type}), \, k \in \mathbb{N} \geq 1.$
- Output: $S(Q, D, \Phi, k) = \underset{S \subset PAT(Q, t) \land |S| \leq k}{\operatorname{argmax}} sc(S)$

4. OVERVIEW

Before describing our approach in detail in the following sections, we first give a brief overview. To compute a top-kprovenance summary $S(Q, D, \Phi, k)$ for a provenance question Φ , we have to (i) compute $PROV(\Phi)$, (ii) enumerate all patterns that could be used in summaries, (iii) calculate matches between derivations and the patterns to calculate the completeness of sets of patterns, and (iv) find a set of up to k patterns for Φ that has the highest score among all such sets of patterns. To compute the exact solution to this problem, we would need to enumerate all derivations from $PROV(\Phi)$. However, this is not feasible for why-not provenance questions since, as we will discuss in the following, the size of why-not provenance Whynot(Q, D, t) is in $O(|\mathbb{D}|^n)$, i.e., linear in the size of the data domain \mathbb{D} , but exponential in n, the maximal number of variables of a rule from query Q that is not bound to constants by $t \in \Phi$. Instead, we present a heuristic approach that uses sampling and outsources most of the computation to a database for scalability. Fig. 3 shows an overview of this approach.

Query: $r_{ex}: \mathbb{Q}_{ex}(X,Y): -\mathbb{R}(X,Z), \mathbb{R}(Z,Y), X < Y$ PQ: $\Phi_{ex} = (t_{ex}, \text{Whynot}) \text{ where } t_{ex} = \mathbb{Q}_{ex}(X,4)$ Query Unified With P-Tuple t_{ex} :

\mathbf{R}		$r_{t_{ex}}$: Q _t	$_{\rm ex}(X$	(X,4) := R(X,Z), R(Z,4), X < 4						
A	В		\mathbf{Q}_{ex}	c	Answe	nswers matching t_{ex}					
$\frac{1}{2}$	3		A	В		A	В				
2	4		1	3		1	4				
5	3		5	6		3	4				
5	5 6				J I			ļ!			

Figure 4: Running example for summarization

Sampling Provenance (Phase 1, Sec. 5). As shown in Fig. 3 (phase 1), we develop a technique to compute a sample S of $n_{\rm S}$ derivations from Whynot(Q, D, t) that is unbiased with high probability. We create S by (i) randomly sampling a number of $n_{\rm OS} > n_{\rm S}$ values from the domain of each attribute (e.g., A and B in Fig. 3) individually, (ii) zip these samples to create derivations, and (iii) remove derivations for existing results (e.g., the derivation d_1 highlighted in red) to compute a sample of Whynot(Q, D, t) that with high probability is at least of size $n_{\rm S}$ (in Fig. 3 we assumed $n_{\rm S} = 3$). For why-provenance, we sample directly from the full provenance for Φ computed using our query instrumentation technique from [20, 18].

Enumerating Pattern Candidates (Phase 2, Sec. 6). The number of patterns for a rule with m goals and n variables is in $O(|\mathbb{D}+n|^n \cdot 2^m)$. Even if we only consider patterns that match at least one derivation from S, the number of patterns may still be a factor of 2^n larger than S. We adopt a heuristic from [8] that, in the worst case, generates quadratically many patterns (in the size of S). As shown in Fig. 3, we generate a pattern p for each pair of derivations d and d' from S. If d[i] = d'[i] then p[i] = d[i]. Otherwise p[i] is a fresh placeholder (shown as an empty box in Fig. 3).

Estimating Pattern Coverage (Phase 3, Sec. 7). To be able to compute the completeness metric of a pattern set which is required for scoring pattern sets in the last step, we need to determine what derivations are covered by which pattern and which of these belong to Whynot(Q, D, t). We estimate completeness based on S. The informativeness of a pattern can be directly computed from the pattern.

Computing the Top-k Summary (Phase 4, Sec. 8). In the last step (phase 4 in Fig. 3), we generate sets of up to k patterns from the set of patterns produced in the previous step, rank them based on their scores, and return the set with the highest score as the top-k summary. We apply a heuristic best-first search method that utilizes efficiently computable bounds for the completeness of sets of patterns to prune the search space.

5. SAMPLING WHY-NOT PROVENANCE

In this section, we first discuss how to efficiently generate a sample S of annotated derivations of a given size $n_{\rm S}$ from the why-not provenance WHYNOT(Q,D,t) for a provenance question (PQ) Φ (phase 1 in Fig. 3). This sample will then be used in the following phases of our summarization algorithm. We introduce a running example in Fig. 4 and use it through-out Sec. 5 to Sec. 8. Consider the example query r_{ex} shown on the top of Fig. 4 which returns start-

and end-points of paths of length 2 in a graph with integer node labels such that the end-point is labeled with a lareger number than the start-point. Evaluating r_{ex} over the example instance R from the same figure yields three results: $\mathbb{Q}_{\text{ex}}(1,3)$, $\mathbb{Q}_{\text{ex}}(1,4)$, and $\mathbb{Q}_{\text{ex}}(5,6)$. In this example, we want to explain missing answers of the form $\mathbb{Q}_{\text{ex}}(X,4)$, i.e., answering the PQ Φ_{ex} from Fig. 4. Recall that, Whynot(Q, D, t) for p-tuple t consists of all derivations of tuples $t \notin Q(D)$ where $t \not \sim t$. Assuming $\mathbb{D} = \{1,2,3,4,5,6\}$, on the bottom right of Fig. 4 we show all missing and existing answers matching t_{ex} (missing answers are shown with red background).

5.1 Naive Unbiased Sampling

To generate all derivations for missing answers, we can bind the variables of each rule r of a query Q to the constants from t to ensure that only derivations of results which match the PQ's p-tuple t are generated. We refer to this process as unifying Q with t. For our running example, this yields the rule $r_{t_{ex}}$ shown in Fig. 4. The naive way to create a sample of derivations from Whynot(Q, D, t) using this rule is to repeatably sample a value from \mathbb{D} for each variable, then check whether (i) the predicates of the rule are fulfilled and (ii) the resulting rule derivation computes a missing answer. For example, for $r_{t_{ex}}$, we may choose X=2 and Z=2 and get a derivation $d_1 = r_{t_{ex}}(2,2)$. The derivation d_1 fulfills the predicate X < 4 and its head $Q_{ex}(2,4)$ is a missing answer. Thus, d_1 belongs to the why-not provenance of t_{ex} . Then, to get an annotated rule derivation, we determine its goal annotations by checking whether the tuples corresponding to the grounded goals of the rule exists in the database instance. For this example, $d_1 = r_{t_{ex}}(2,2) - (F,T)$ since the first goal R(2,2) fails, but the second goal R(2,4) succeeds. There are two ways of how this process can fail to produce a derivation of Whynot(Q, D, t): (i) a predicate of the rule may be violated by the bindings generated in this way (e.g., if we would have chosen X = 5, then X < 4 would not have held) and (ii) the derivation may derive an existing answer, e.g., if X = 1 and Z = 3, we get the failed derivation $r_{t_{ex}}(1,3)$ of the existing answer $\mathbb{Q}_{ex}(1,4)$.

Analysis of Naive Sampling. If we repeat the process described above until it has returned $n_{\rm S}$ failed derivations, then this produces an unbiased sample of Whynot(Q, D, t). Note that, technically, there is no guarantee that the process will ever terminate since it may repeatedly produce derivations that do not fulfill a predicate or derive existing answers. Observe that, typically the amount of missing answers is significantly larger than the number of answers, i.e., $|\text{Whynot}(Q, D, t)| \gg |\mathcal{A}(Q, D, t) - \text{Whynot}(Q, D, t)|$. As a result, any randomly generated derivation is with high probability in Whynot(Q, D, t). We will explain how to deal with derivations that fail to fulfill predicates in Sec. 5.2.

Batch Sampling. A major shortcoming of the naive sampling approach is that it requires us to evaluate queries to test for every produced derivation d whether it derives a missing answer (head(d) $\notin Q(D)$) and to determine its goal annotations by checking for each grounded goal $R(\vec{c})$ or $\neg R(\vec{c})$ whether $R(\vec{c}) \in D$. It would be more efficient to model sampling as a single batch computation that we can outsource to a database system and that can be fused into a single query with the other phases of the summarization process to avoid unnecessary round-trips between our system and the database. However, for batch sampling, we have to choose upfront how many samples to create, but not all

such samples will end up being why-not provenance or fulfill the rule's predicates. To ensure with high probability that the batch computation returns at least $n_{\rm S}$ derivations from Whynot(Q,D,t), we use a larger sample size $n_{\rm OS} \geq n_{\rm S}$ such that the probability that the resulting sample contains at least $n_{\rm S}$ derivations from Whynot(Q,D,t) is higher than a configurable threshold $P_{success}$ (e.g., 99.9%). We refer to this part of the process as over-sampling. We discuss how to generate a query that computes a sample of size $n_{\rm OS}$ in Sec. 5.2 and, then, discuss how to determine $n_{\rm OS}$ in Sec. 5.3.

5.2 Batch Sampling Using Queries

For simplicity, we limit the discussion to queries with a single rule, e.g., the query r_{ex} from Fig. 4. We discuss queries with multiple rules at the end of this section. The query we generate to produce a sample of size $n_{\rm OS}$ consists of three steps: generating derivations, filtering derivations of existing answers, determining goal annotations.

1. Generating Derivations. We first generate a query that creates a random sample OS of n_{OS} derivations (not annotated) for which there exists an annotated version in $\mathcal{A}(Q, D, t)$ (all annotated derivations that match head Q(t)). Consider a single rule r with m literal goals, n variables, and h head variables: $r: \mathbb{Q}(\overline{X}):=g_1(\overline{X_1}),\ldots,g_m(\overline{X_m}),\ \psi_1(\overline{Y_1}),$ $\ldots, \psi_k(\overline{Y_l})$. Let R_i be the relation accessed by goal g_i , i.e., $g_i(\overline{X_i})$ is either $R_i(\overline{X_i})$ or $\neg R_i(\overline{X_i})$. Let k be the number of head variables bound by the p-tuple t from the question Φ for which we are sampling. We use $\overline{Z} = Z_1, \ldots, Z_u$ to denote the u = n - k variables of r that are not bound by t. Recall that, to only consider derivations matching t, we unify the rule with t by binding variables in the rule to the corresponding constants from \boldsymbol{t} . We use $r_{\boldsymbol{t}}$ to denote the resulting unified rule. Note that we will describe our summarization techniques using derivations and patterns for r_t . Patterns for r can be trivially reconstructed from the results of summarization by plugging in constants from t. To generate derivations for such a query, we sample n_{OS} values for each unbound variable independently with replacement, and, then, combine the resulting samples into a sample of $\mathcal{A}(Q,D,t)$ modulo goal annotations. Predicates comparing constants with variables, e.g., X < 4 in $r_{t_{ex}}$, are applied before sampling to remove values from the domain of a variable that cannot result in derivations fulfilling the predicates. Similar to [20, 18], we assume that the user specifies the domain \mathbb{D}_A for each attribute A as a unary query that returns \mathbb{D}_A (we provide reasonable defaults to avoid overloading the user). We extend the relational algebra with two operators to be able to express sampling. Operator $SAMPLE_n$ returns n samples which are chosen uniformly random with replacement from the input of the operator. We use $\#_A$ to denote an operator that creates an integer identifier for each input row that is stored in a column A appended to the schema of the operator's input. For each variable $X \in \overline{Z}$ with $\mathsf{attrs}(X) = \{A_1, \dots, A_j\}$ ($\mathsf{attrs}(X)$ denotes the set of attributes that variable X is bound to by the rule containing X), we create a query Q_X that unions the domains of these attributes, then applies predicates that compare Xwith constants, and then samples $n_{\rm OS}$ values.

$$Q_X := \#_{id}(SAMPLE_{n_{OS}}(\sigma_{\theta_X}(\rho_X((\mathbb{D}_{A_1} \cup \ldots \cup \mathbb{D}_{A_i})))))$$

Here, θ_X is a conjunction of all the predicates from r_t that compare X with a constant. The purpose of # is to allow us to use natural join to "zip" the samples for the individual

variables into bindings for all variables of r_t :

$$Q_{bind} := \sigma_{\theta_{join}}(Q_{Z_1} \bowtie \ldots \bowtie Q_{Z_u})$$

Here, θ_{join} is a conjunction of all predicates from r_t that compare two variables. Note that the selectivity of θ_{join} has to be taken into account when computing n_{OS} (discussed in Sec. 5.3). Each tuple in the result of Q_{bind} encodes the bindings for one derivation d of a tuple $t \leq t$.

EXAMPLE 4. Consider unified rule $r_{t_{ex}}$ from Fig. 4. Assume that $\mathbb{D}_A = \mathbb{D}_B = \Pi_A(R) \cup \Pi_B(R)$ and $n_{OS} = 3$. Variable X is bound to attribute A and Z is bound to both A and B. Thus, we generate the following queries:

$$Q_X := \#_{id}(\operatorname{SAMPLE}_{n_{OS}}(\sigma_{X < 4}(\rho_X(\mathbb{D}_A))))$$

$$Q_Z := \#_{id}(\operatorname{SAMPLE}_{n_{OS}}(\rho_Z(\mathbb{D}_A \cup \mathbb{D}_B)))$$

$$Q_{bind} := \sigma_{true}(Q_X \bowtie Q_Z)$$

Evaluated over the example instance, this query may return:

	id	\boldsymbol{X}		id	\boldsymbol{Z}		id	\boldsymbol{X}	\boldsymbol{Z}
01	1	1	Q_Z	1	4	Q_{bind}	1	1	4
QX	2	2		2	2		2	2	2
	3	2		3	4		3	2	4

2. Filtering Derivations of Existing Answers. We now construct a query Q_{der} , which checks for each derivation $d \in OS$ for a tuple $t \preccurlyeq t$ whether $t \not\in Q(D)$ and only retain derivations passing this check. This is achieved by anti-joining (\triangleright) Q_{bind} with Q which we restricted to tuples matching t since only such tuples can be derived by Q_{bind} .

$$Q_{der} := Q_{bind} \rhd_{\theta_{der}} \sigma_{\theta_t}(Q)$$

The query Q_{der} uses condition θ_{der} which equates attributes from Q_{bind} that correspond to head variables of r_t with the corresponding attribute from Q and condition θ_t that filters out derivations not matching t by equating attributes with constants from t.

Example 5. From Q_{ex} in Fig. 4, we remove answers where $Y \neq 4$ (since \mathbf{t}_{ex} binds Y = 4) and anti-join on X, the only head variable of $r_{\mathbf{t}_{ex}}$, with Q_{bind} from Ex. 4. The resulting query and its result are shown below. Note that tuple (1, 1, 4) was removed since it corresponds to a (failed) derivation of the existing answer $Q_{ex}(1, 4)$.

$$Q_{der} := Q_{bind} \triangleright_{X=X} \sigma_{Y=4}(Q_{ex})$$

$$\begin{array}{cccc} 2 & 2 & 2 \\ 3 & 2 & 4 \end{array}$$

3. Computing Goal Annotations. Next, we determine goal annotations for each derivation to create a set of annotated derivations from Whynot(Q, D, t). Recall that a positive (negative) grounded goal is successful if the corresponding tuple exists (is missing). We can check this by outer-joining the derivations with the relations from the rule's body. Based on the existence of a join partner, we create boolean attributes storing g_i for $1 \le i \le |\mathsf{body}(r)|$ (F is encoded as false). For a negated goal, we negate the result of the conditional expression such that F is used if a join partner exists. We construct query Q_{sample} shown below to associates derivations in Q_{der} with the goal annotations \bar{g} .

$$\begin{split} Q_{sample} &\coloneqq \delta(\Pi_{Z_1, \cdots, Z_u, e_1 \to g_1, \cdots, e_n \to g_m}(Q_{goals})) \\ Q_{goals} &\coloneqq & Q_{der} \bowtie_{\theta_1} \Pi_{\mathbf{R}_1, 1 \to h_1}(\mathbf{R}_1) \ldots \bowtie_{\theta_n} \Pi_{\mathbf{R}_1, 1 \to h_m}(\mathbf{R}_{\mathbf{m}}) \end{split}$$

Note that we use duplicate elimination to preserve set semantics. In projection expressions, we use $e \to a$ to denote

projection on a scalar expression e whose result is stored in attribute a. Here, the join condition θ_i equates the attributes storing the values from $\overline{X_i}$ in r_t with the corresponding attributes from R_i . Attributes at positions that are bound to constants in r_t are equated with the constant. The net effect is that a tuple from Q_{der} corresponding to a rule derivation d has a join partner in R_i iff the tuple corresponding to the i^{th} goal of d exists in D. The expression e_i used in the projection of Q_{sample} then computes the boolean indicator for goal g_i as follows:

$$e_i \coloneqq \begin{cases} \mathbf{if} \ (\mathbf{isnull}(h_i)) \ \mathbf{then} \ F \ \mathbf{else} \ T & \text{if} \ g_i \ \text{is positive} \\ \mathbf{if} \ (\mathbf{isnull}(h_i)) \ \mathbf{then} \ T \ \mathbf{else} \ F & \text{otherwise} \end{cases}$$

Example 6. For our running example, we generate:

$$\begin{aligned} Q_{goals} \coloneqq Q_{der} \bowtie_{X = A \land Z = B} \Pi_{A,B,1 \to h_1}(R) \\ \bowtie_{Z = A \land B = 4} \Pi_{A,B,1 \to h_2}(R) \end{aligned}$$

Evaluating this query, we get the result shown below.

The first tuple corresponds to the derivation $r_{t_{ex}}(2,2) - (F,T)$ for which the first goal fails since R(2,2) does not exist in R while the second goal succeeds because R(2,4) exists. Similarly, the second tuple corresponds to $r_{t_{ex}}(2,4) - (T,F)$ for which the first goal succeeds since R(2,4) exists while the second goal fails because R(4,4) does not exist.

Queries With Multiple Rules. For queries with multiple rules, we determine $n_{\rm OS}$ separately for each rule (recall that we consider ${\sf UCQ}^{\neg<}$ queries where every rule has the same head predicate) and create a separate query for each rule as described above. Patterns are also generated separately for each rule. In the final step, we then select the top-k summary from the union of the sets of patterns.

Complexity. The runtime of our algorithm is linear in n_{OS} and |D| which significantly improves over the naive algorithm which is in $O(|\mathbb{D}|^n)$.

Implementation. Some DBMS such as Oracle and Postgres support a sample operator out of the box which we can use to implement the SAMPLE operator introduced above. However, these implementations of a sampling operator do not support sampling with replacement out of the box. We can achieve decent performance for sampling with replacement using a set-returning function that takes as input the result of applying the built-in sampling operator to generate a sample of size $n_{\rm OS}$, caches this sample, and then samples $n_{\rm OS}$ times from the cached sample with replacement. The $\#_A$ operator can be implemented in SQL using ROW_NUMBER(). The expressions if (θ) then e_1 else e_2 and isnull() can be expressed in SQL using CASE WHEN and IS NULL, respectively.

5.3 Determining Over-sampling Size

We now discuss how to choose n_{OS} , the size of the sample OS produced by query Q_{bind} , such that the probability that OS contains at least n_{S} derivations from Whynot(Q, D, t) is higher than a threshold $P_{success}$ under the assumption that the sampling method we introduced above samples uniformly random from $\mathcal{A}(Q, D, t)$. We, then, prove that our

sampling method returns a uniform random sample. First, consider the probability p_{prov} that a derivation chosen uniformly random from $\mathcal{A}(Q, D, t)$ is in Whynot(Q, D, t) which is equal to the faction of derivations from $\mathcal{A}(Q, D, t)$ that are in Whynot(Q, D, t):

$$p_{prov} = \frac{|\text{WHYNOT}(Q, D, t)|}{|\mathcal{A}(Q, D, t)|}$$

 $|\mathcal{A}(Q,D,\boldsymbol{t})|$ can be computed from Q,\boldsymbol{t} , and the attribute domains as explained in Sec. 2.2. For instance, consider $\mathbb{D}=\{1,2,3,4,5,6\}$ as the universal domain and rule $r_{\boldsymbol{t}_{ex}}$ from our running example, but without the conditional predicate. Then, there are $|\mathbb{D}|^n=6^2$ possible derivations of this rule because neither variable X nor Z are not bound by \boldsymbol{t}_{ex} and \mathbb{D} has 6 values. To determine $|\mathrm{Whynot}(Q,D,\boldsymbol{t})|$, we need to know how many derivations in $\mathcal{A}(Q,D,\boldsymbol{t})$ correspond to missing tuples matching \boldsymbol{t} . Since in most cases the number of missing answers is significantly larger than the number of existing tuples, it is more effective to compute the number of (successful and/or failed) derivations of $t \in Q(D)$ with $t \preceq \boldsymbol{t}$, i.e., $|\{t \mid t \in Q(D) \land t \preceq \boldsymbol{t}\}|$. This gives us the probability $p_{notProv}$ that a derivation is not in $\mathrm{Whynot}(Q,D,\boldsymbol{t})$ and we get: $p_{prov}=1-p_{notProv}$.

Next, consider a random variable X that is the number of derivations from Whynot(Q,D,t) in OS. We want to compute the probability $p(X \geq n_{\rm S})$. For that, consider first p(X=i), the probability that the sample OS we produce contains exactly i derivations from Whynot(Q,D,t). We can apply standard results from statistics for computing p(X=i), i.e., out of a sequence of $n_{\rm OS}$ picks with probability p_{prov} we get i successes. The probability to get exactly i successes out of n picks is $\binom{n}{i} \cdot p_{prov}^i \cdot (1-p_{prov})^{n-i}$ based on the Binomial Distribution. For $i \neq j$, the events X=i and X=j are disjoint (it is impossible to have both exactly i and j derivations from Whynot(Q,D,t) in OS). Thus, $p(X \geq n_{\rm S})$ is $\sum p(X=i)$ for $i \in \{n_{\rm S}, \ldots, n_{\rm OS}\}$:

$$p(X \ge n_{\rm S}) = \sum_{i=n_{\rm S}}^{n_{\rm OS}} \binom{n_{\rm OS}}{i} \cdot p_{prov}^{i} \cdot (1 - p_{prov})^{n_{\rm OS} - i}$$

Given p_{prov} , $n_{\rm S}$, and $P_{success}$, we can compute the sample size $n_{\rm OS}$ such that $p(X \ge n_{\rm S})$ is larger than $P_{success}$ ([1, 29] presents an algorithm for finding the minimum such $n_{\rm OS}$).

Handling Predicates. Recall that we apply predicates that compare a variable with a constant before creating a sample for this variable. Thus, we do not need to consider these predicates when determining $n_{\rm OS}$. Predicates comparing variables with variables are applied after the step of creating derivations. We estimate the selectivity of such predicates using standard techniques [15] to estimate how many derivations will be filtered out and, then, increase $n_{\rm OS}$ to compensate for this, e.g., for a predicate with 0.5 selectivity we would double $n_{\rm OS}$.

5.4 Analysis of Sampling Bias

We now formally analyze if our approach creates a uniform sample of Whynot(Q,D,t). We demonstrate this by analyzing the probability $p(d \in S)$ for an arbitrary derivation $d \in \text{Whynot}(Q,D,t)$ to be in the sample S. If our approach is unbiased, then this probability should be independent of which d is chosen and for $d' \neq d$ the events $d \in S$ and $d' \in S$ should be independent.

Theorem 1. Given derivations $d, d' \in Whynot(Q, D, t)$ and sample sizes n_S and n_{OS} , $p(d \in S) = c$ where c is a

constant that is independent of the choice of d. Furthermore, the events $d \in S$ and $d' \in S$ are independent of each other.

PROOF. We present the proof in [21]. \square

6. GENERATING PATTERN CANDIDATES

We now explain the candidate generation step of our summarization approach (phase 2 in Fig. 3). Consider a provenance question (PQ) $\Phi = (t, Whynot)$ for a query Q. For any rule r of Q, let n be the number of unbound variables, i.e., $|vars(r_t)|$ where r_t is the unified rule for r and t, and m be the number of goals in r. The number of possible patterns for r_t is in $O((|\mathbb{D}| + n)^n \cdot 2^m)$, because for each variable of r_t we can choose either a placeholder or a value from $\mathbb D$ and for each goal we have to pick one of two possible annotations (F or T). Note that the names of placeholders are irrelevant to the semantics of a pattern, e.g., patterns p = (A, 3) and p' = (B,3) are equivalent (matching the same derivations). That is, we only have to decide which arguments of a pattern are placeholders and which arguments share the same placeholder. Thus, it is sufficient to only consider n distinct placeholders P_i (where $1 \leq i \leq n$) when creating patterns for a unified rule r_t with n variables.

Example 7. Consider rule r_{tex} from Fig. 4. Let $\mathbb{D} = \{1, 2, 3, 4, 5, 6\}$ and $\mathbb{P} = \{P_1, P_2\}$. Let us for now ignore goal annotations. Note that, taking the predicate X < 4 into account, any pattern where $X \ge 4$ cannot possibly match any derivations for this rules and, thus, we only have to consider patterns where X is bound to a constant less than 4 or a placeholder. The set of viable patterns is:

$$r_{t_{ex}}(P_1, P_2), r_{t_{ex}}(P_1, 1), \dots, r_{t_{ex}}(P_1, 6), r_{t_{ex}}(1, P_2), \dots, r_{t_{ex}}(6, P_2), r_{t_{ex}}(1, 1), \dots, r_{t_{ex}}(1, 6), \dots r_{t_{ex}}(3, 1), \dots, r_{t_{ex}}(3, 6)$$

This set contains 31 elements. Considering goal annotations (F, F), (F, T), and (T, F), we get $31 \cdot 3 = 93$ patterns.

Given the $O((|\mathbb{D}| + n)^n \cdot 2^m)$ complexity, it is not feasible to enumerate all possible patterns. Instead, we adapt the Lowest Common Ancestor (LCA) method [8, 9] for our purpose which generates a number of pattern candidates from the derivations in a sample S that is at most quadratic in $n_{\rm S}$. Thus, this approach sacrifices completeness to achieve better performance. Given a set of derivations (tuples in the work from [8, 9]), the LCA method computes the cross-product of this set with itself and generates candidate explanations by generalizing each such pair. The rationale is that each pattern generated in this fashion will at least match two derivations (or one derivation for the special case where a derivation is paired with itself). In our adaptation, we match derivations on the goal annotations such that only derivations with the same success/failure status of goals are paired. For each pair of derivations $d_1 = (a_1, \ldots, a_n) - (\bar{g})$ and $d_2 =$ $(b_1,\ldots,b_n)-(\bar{g})$, we generate a pattern $p=(c_1,\ldots,c_n)-(\bar{g})$. We determine each element c_i in p as follows. If $a_i = b_i$ then $c_i = a_i$. That is, constants on which d_1 and d_2 agree are retained. Otherwise, c_i is a fresh placeholder.

Example 8. Reconsider the unified rule $r_{\mathbf{t}_{ex}}$ and instance R from Fig. 4. Two example annotated rule derivations are $d_1 = r_{\mathbf{t}_{ex}}(2,1) - (\mathbf{F},\mathbf{F})$ and $d_2 = r_{\mathbf{t}_{ex}}(2,5) - (\mathbf{F},\mathbf{F})$. LCA generate a pattern $p = r_{\mathbf{t}_{ex}}(2,Z) - (\mathbf{F},\mathbf{F})$ to generalize d_1 and d_2 because $d_1[1] = d_2[1] = 2$ (and, thus, this constant is retained) and p[2] = Z since $d_1[2] = 1 \neq 5 = d_2[2]$.

We apply LCA to the sample S created using Q_{sample} from Sec. 5.2. Using LCA, we avoid generating exponentially many patterns and, thus, improve the runtime of pattern generation from $O(|\mathbb{D}|^n)$ to $O(ns^2)$ where typically $n_S \ll |\mathbb{D}|$. Furthermore, this optimization reduces the input size for the final stages of the summarization process leading to additional performance improvements. Even though LCA is only a heuristic, we demonstrate experimentally in Sec. 9 that it performs well in practice.

Implementation. We implement the LCA method as a query Q_{lca} joining the query Q_{sample} (the query producing S) with itself on a condition $\theta_{lca} := \bigwedge_{i=0}^m g_i = g_i$ where m is the number of goals of the rule r of Q (recall that we create patterns for each rule of Q independently and merge in the final step). Patterns are generated using a projection on an list of expressions A_{lca} , where the i^{th} argument of a pattern is determined as if $(X_i = X_i)$ then X_i else NULL. Note that the LCA method never generates patterns where the same placeholder appears more than once. Thus, it is sufficient to encode placeholders as NULL values.

$$Q_{lca} := \delta(\Pi_{A_{lca}}(Q_{sample} \bowtie_{\theta_{lca}} Q_{sample}))$$

The query generated for our running example is:

$$\begin{aligned} Q_{lca} &\coloneqq \delta(\Pi_{e_X \to X, e_Z \to Z}(Q_{sample} \bowtie_{(g_1 = g_1) \land (g_2 = g_2)} Q_{sample}) \\ e_X &\coloneqq \text{if } (X = X) \text{ then } X \text{ else } NULL \\ e_Z &\coloneqq \text{if } (Z = Z) \text{ then } Z \text{ else } NULL \end{aligned}$$

7. ESTIMATING COMPLETENESS

To generate a top-k summary in the next step, we need to calculate the informativeness (Def. 8) and completeness (Def. 7) quality metrics for sets of patterns. Informativeness can be computed from patterns without accessing the data. Recall that completeness is computed as the fraction of provenance matched by a pattern: $cp(p) = \frac{|\mathcal{M}(Q,D,p,\Phi)|}{|\mathrm{Prov}(\Phi)|}$. Since we can materialize neither $|\mathcal{M}(Q,D,p,\Phi)|$ nor $|\mathrm{Prov}(\Phi)|$ for the why-not provenance, we have to estimate their sizes. In this section, we focus on how to estimate the completeness of individual patterns. How to compute the completeness metric for sets of patterns will be discussed in Sec. 8.

To determine whether a derivation $d \in \text{Prov}(\Phi)$ with goal annotations \bar{g}_1 matches a pattern p with goal annotations \bar{g}_2 that is in $\mathcal{M}(Q,D,p,\Phi)$, we have to check that $\bar{g}_1=\bar{g}_2$ and a valuation exists that maps p to d. Then, we count the number of such derivations to compute $|\mathcal{M}(Q,D,p,\Phi)|$. The existence of a valuation can be checked in linear time in the number of arguments of p by fixing a placeholder order and, then, assigning to each placeholder in p the corresponding constant in d if a unique such constant exists. The valuation fails if p and d end up having two different constants at the same position.

EXAMPLE 9. Continuing with Ex. 8, we compute completeness of the pattern $p = r_{t_{ex}}(2, Z) - (F, F)$. For sake of the example, assume that $PROV(\Phi_{ex}) =$:

$$d_1 = r_{t_{ex}}(2,1) - (F, F) \qquad d_2 = r_{t_{ex}}(2,2) - (F, T)$$

$$d_3 = r_{t_{ex}}(2,3) - (T, F) \qquad d_4 = r_{t_{ex}}(2,4) - (T, F)$$

$$d_5 = r_{t_{ex}}(2,5) - (F, F) \qquad d_6 = r_{t_{ex}}(2,6) - (F, F)$$

The completeness of p is $cp(p) = \frac{3}{6}$ because p matches all 3 derivations $(d_1, d_5, \text{ and } d_6)$ for which both goals have failed by assigning Z to 1, 5, and 6.

To estimate the completeness of a pattern p, we compute the number of matches of p with derivations from the sample S produced by Q_{sample} as discussed in Sec. 5. As long as S is an unbiased sample of $\text{Prov}(\Phi)$, then the fraction of derivations from S matching the pattern is an unbiased estimate of the completeness of the pattern. Continuing with Ex. 9, assume that we created a sample $S = \{d_1, d_3, d_4, d_5\}$. Estimating the completeness of pattern p based on S, we get $cp(p) \simeq \frac{1}{2}$.

Implementation. We generate a query Q_{match} which joins the query Q_{lca} generating pattern candidates with Q_{sample} , the query generating the sample derivations. Let r_t be the rule for which we are generating patterns and A be the result attributes of Q_{lca} . We count the number of matches per pattern by grouping on A:

$$Q_{match} := \gamma_{A,count(*)}(Q_{lca} \bowtie_{\theta_{match}} Q_{sample})$$

Recall that we encode placeholders as NULL values. Condition θ_{match} is a conjunction of conditions, one for each argument X of the pattern/derivation: $X = X \vee \mathbf{isnull}(X)$. Since the number of candidates produced by LCA is at most n_{S}^{2} , matching is in $O(n_{\mathrm{S}}^{2} \cdot n_{\mathrm{S}}) = O(n_{\mathrm{S}}^{3})$. For our running example, we would create the following query:

$$Q_{match} := \gamma_{X,Z,g_1,g_2,count(*)}(Q_{lca} \bowtie_{\theta_{match}} Q_{sample})$$

$$\theta_{match} := (X = X \vee \mathbf{isnull}(X)) \land (Z = Z \vee \mathbf{isnull}(Z))$$

8. COMPUTING TOP-K SUMMARIES

We now explain how to compute a top-k provenance summary for a provenance question Φ (phase 4 in Fig. 3). This is the only step that is evaluated on the client-side. Its input is the set of patterns (denoted as PAT_{lca}) with completeness estimates returned by evaluating query Q_{match} (Sec. 7). We have to find the set $S \subseteq PAT_{lca}$ of size k that maximizes $sc(\mathcal{S})$. A brute force solution would enumerate all such subsets, compute their scores (which requires us to compute the union of the matches for each pattern in the set to compute completeness), and return the one with the highest score. However, the number of candidates is $\binom{|PAT_{lca}|}{L}$ and this would require us to evaluate a query to compute matches for each candidate. Our solution uses lower and upper bounds on the completeness of patterns that can be computed based on the patterns and their completeness alone to avoid running additional queries. Furthermore, we use a heuristic best-first search method to incrementally build candidate sets guiding the search using these bounds.

8.1 Pattern Generalization and Disjointness

In general, the exact completeness of a set of patterns cannot be directly computed based on the completeness of the patterns of the set, because the sets of derivations matching two patterns may overlap. We present two conditions that allow us to determine in some cases whether the match sets of two patterns are disjoint or one is contained in the other. We say a pattern p_2 generalizes a pattern p_1 written as $p_1 \leq_p p_2$ if $\forall i: p_1[i] = p_2[i] \vee p_2[i] \in \mathbb{P}$ (infinite set of placeholders), and they have the same goal annotations. For instance, $(X,Y,\mathbf{a})-(F,F)$ generalizes $(X,\mathbf{b},\mathbf{a})-(F,F)$. From Def. 5, it immediately follows that if $p_1 \leq_p p_2$ then $\mathcal{M}(Q,D,p_1,\Phi)\subseteq \mathcal{M}(Q,D,p_2,\Phi)$ since any derivation matching p_1 also matches p_2 and, thus, $cp(\{p_1,p_2\})=cp(p_2)$. We say pattern p_1 and p_2 are disjoint written as

 $p_1 \perp_p p_2$ if (i) they are from different rules, (ii) they do not share the same goal annotations, or (iii) there exists an isuch that $p_1[i] = c_1 \neq c_2 = p_2[i]$, i.e., the patterns have a different constant at the same position i. If $p_1 \perp_p p_2$, then $\mathcal{M}(Q, D, p_1, \Phi) \cap \mathcal{M}(Q, D, p_2, \Phi) = \emptyset$ and, thus, we have $cp(\{p_1, p_2\}) = cp(p_1) + cp(p_2)$. Note that for any \mathcal{S} , $cp(\mathcal{S})$ is trivially bound from below by $\max_{p \in \mathcal{S}} cp(p)$ (making the worst-case assumption that all patterns fully overlap) and by $\min(1,\sum_{p\in\mathcal{S}} cp(p))$ from above (completeness is maximized if there is no overlap). Using generalization and disjointness, we can refine these bounds. Note that generalization is transitive. To use generalization to find tighter upper bounds on completeness for a pattern set S, we compute the set $S_{ub} = \{p \mid p \in S \land \neg \exists p' \in S : p \leq_p p'\}$. Any pattern not in S_{ub} is generalized by at least one pattern from S_{ub} . For disjointness, if we have a set of patterns $\mathcal S$ for which patterns are pairwise disjoint, then $cp(S) = \sum_{p \in S} cp(p)$. Based on this observation, we find the subset S_{lb} of pairwise disjoint patterns from $\mathcal S$ that maximizes completeness, i.e., $S_{lb} = \operatorname{argmax}_{S' \subseteq S \land \forall p \neq p' \in S': p \perp_p p'} \sum_{p \in S'} cp(p).^3$ We use S_{lb} and S_{ub} to define an lower bound cp(S) and upper-bound $\overline{cp}(\mathcal{S})$ on the completeness of a pattern set \mathcal{S} :

$$\underline{cp}(\mathcal{S}) \coloneqq \sum_{p \in \mathcal{S}_{lb}} cp(p) \qquad \quad \overline{cp}(\mathcal{S}) \coloneqq \sum_{p \in \mathcal{S}_{ub}} cp(p)$$

Example 10. Consider the following patterns for r_{tex} : $p = (2, Z) - (\boldsymbol{F}, \boldsymbol{F}), p' = (3, Z) - (\boldsymbol{F}, \boldsymbol{F}), p'' = (2, 1) - (\boldsymbol{F}, \boldsymbol{F}).$ Assume that cp(p) = 0.44, cp(p') = 0.55, and <math>cp(p'') = 0.1. Consider $S = \{p, p', p''\}$ and observe that $p \perp_p p', p' \perp_p p'', and <math>p'' \preceq_p p$. Thus, $S_{ub} = \{p, p'\}$ (the pattern p'' is generalized by p) and $S_{lb} = \{p, p'\}$ (while also $p' \perp_p p''$ holds, we have cp(p) + cp(p') > cp(p') + cp(p'')). We get: cp(S) = cp(p) + cp(p') = 0.99 and cp(S) = cp(p) + cp(p') = 0.99 from which follows that cp(S) = 0.99. Note that, without using generalization and disjointness, we would have to settle for a lower bound of $\max_{p \in S} cp(p) = 0.55$ and upper bound of $\min(1, \sum_{p \in S} cp(p)) = 1$.

8.2 Computing the Top-K Summary

We apply a best-first search approach to compute a approximate top-k summary given a set of patterns Pat_{lca} . Our approach maintains a priority queue of candidate sets sorted on a lower bound \underline{sc} for the score of candidate sets that we compute based on the completeness bound cp introduced above. We also maintain an upper bound \overline{sc} . For a set \mathcal{S} of size k, we can compute $info(\mathcal{S})$ exactly. For incomplete candidates (size less than k), we bound the informativeness and completeness of any extension of the candidate into a set of size k using worst-case/best-case assumptions. For example, to bound completeness for an incomplete candidate S from above, we assume that the remaining patterns will not overlap with any pattern from S and have maximal completeness $(\max_{p \in PAT_{leg}} cp(p))$. We initialize the priority queue with all singleton subset of PAT_{lca} and, then, repeatably take the incomplete candidate set with the highest \underline{sc} and extend it by one pattern from PAT_{lca} in all possible ways and insert these new candidates into the queue. The algorithm terminates when a complete candidate S_{best} is produced for which \underline{sc} is higher than the highest \overline{sc} value

```
\begin{split} r_1: & \operatorname{InvalidD}(C) :- \operatorname{LICENSE}(I, B, G, C, T, \operatorname{d}), \neg \operatorname{VALID}(I) \\ r_2: & \operatorname{Fsenior}(C) :- \operatorname{LICENSE}(I, B, \operatorname{f}, C, T, L), \operatorname{VALID}(I), B < 1953 \\ \hline r_3: & \operatorname{CasualWatch}(T, E, N) :- \operatorname{MOVIES}(I, T, Y, R, P, B, V), \operatorname{GENRES}(I, E), \\ & \operatorname{PRODCOMPANY}(I, C), \operatorname{COMPANY}(C, N), \operatorname{RATINGS}(U, I, G, S), \\ & \neg \operatorname{GENRES}(I, \operatorname{thriller}), R < 100, G >= 4 \\ \hline r_4: & \operatorname{Players}(A) :- \operatorname{MOVIES}(I, T, Y, R, P, B, V), \operatorname{CASTS}(I, C, H, A, G), \\ & \operatorname{GENRES}(I, \operatorname{romance}), \operatorname{RATINGS}(U, I, N, S), Y > 1999, N >= 4 \\ r_4': & \operatorname{Players}(A) :- \operatorname{MOVIES}(I, T, Y, R, P, B, V), \operatorname{CASTS}(I, C, H, A, G), \\ & \operatorname{GENRES}(I, \operatorname{comedy}), \operatorname{KEYWORDS}(I, \operatorname{love}), \\ & \operatorname{RATINGS}(U, I, N, S), Y > 1999, N >= 4 \\ r_4'': & \operatorname{Players}(A) :- \operatorname{MOVIES}(I, T, Y, R, P, B, V), \operatorname{CASTS}(I, C, H, A, G), \\ & \operatorname{GENRES}(I, \operatorname{drama}), \operatorname{KEYWORDS}(I, \operatorname{relationship}), \\ \end{split}
```

$$\label{eq:ratings} \begin{split} \text{RATINGS}(U,I,N,S),Y > 1999,N > &= 4 \\ \text{Figure 5: Queries used in the experiments (excerpt)} \end{split}$$

of all candidates we have produced so far (efficiently maintained using a max-heap sorted on \overline{sc}). In this case, we return S_{best} since it is guaranteed to have the highest score (of course completeness is only an estimation) even though we do not know the exact value. The algorithm also terminates when all candidates have been produced, but no S_{best} has been found. In this case, we apply the following heuristic: we return the set with the highest average $((sc + \overline{sc})/2)$.

9. EXPERIMENTS

We evaluate (i) the performance of computing summaries and (ii) the quality of summaries produced by our technique.

Experimental Setup. All experiments were executed on a machine with 2 x 3.3Ghz AMD Opteron CPUs (12 cores) and 128GB RAM running Oracle Linux 6.4. We use a commercial DBMS (name omitted due to licensing restrictions).

Datasets. We use two real-world datasets: (i) the New York State (NYS) license dataset⁴ ($\sim 16 \mathrm{M}$ tuples), and (ii) a movie dataset⁵ ($\sim 26 \mathrm{M}$ tuples). For each dataset, we created several subsets; R_x denotes a subset of R with x rows.

Queries. Fig. 5 shows the queries used in the experiments. For the license dataset, we use InvalidD (r_1) which returns cities with invalid driver's licenses and Fsenior (r_2) which returns cities with valid licenses held by female seniors. For the movie dataset, CasualWatch (r_3) returns movies with their genres and production companies if their runtime is less than 100 minutes and they have received high ratings $(G \geq 4)$. Players (r_4) computes actresses/actors who have been successful (rating higher than 4) in a romantic comedy after 1999. We report additional experiments in [21].

9.1 Performance

We consider samples of varying size (Sx denotes a sample with x rows). Furthermore, Full denotes using the full provenance as input for summarization. Missing bars indicate timed-out experiments (30 minute default timeout).

Dataset Size. We measure the runtime of our approach for computing top-3 summaries varying dataset and sample size over the queries from Fig. 5. On the x-axis of plots, we show both the provenance size (#derivations) and dataset

³Note that this is the intractable weighted maximal clique problem. For reasonably small k, we can solve the problem exactly and otherwise apply a greedy heuristic.

⁴https://data.ny.gov/Transportation/Driver-License-Permit-and-Non-Driver-Identificatio/a4s2-d9tt

 $^{^5}$ https://www.kaggle.com/rounakbanik/the-movies-dataset

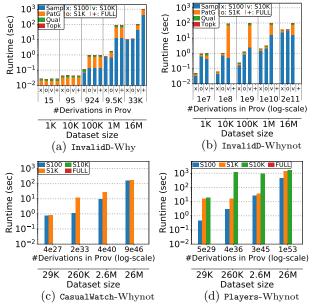


Figure 6: Measuring performance of generating summaries.

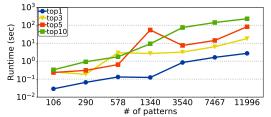


Figure 7: Runtime for computing top-k summaries when patterns are provided as input.

size (#rows). In Fig. 6a and 6b, we show the runtimes of the individual steps of our algorithm (sampling, pattern generation, computation of quality metrics, and computing the top-3 summary) for query r_1 when using a provenance question that binds C to new york (why) and swanton (why-not), respectively. Observe that, even for the largest dataset, we are able to generate summaries within reasonable time if using sampling. Overall, pattern generation dominates the runtime for why provenance. From now on, we focus on whynot provenance. For queries r_3 (many joins with a negation) and the union of r_4 , r'_4 , and r''_4 , the runtimes are shown in Fig. 6c and 6d, respectively. For why-not provenance, sampling dominates the runtime for smaller sample sizes while pattern generation is dominant for S10K. FULL does not finish even for the smallest license dataset (1K). We observe the same trend as for r_1 even though why-not provenance is significantly larger (up to 10^{52} derivations).

Generating Top-k summaries. Fig. 7 shows the runtime of computing the top-k summary over the patterns produced by the first three steps (Sec. 5 through Sec. 7). We selected sets of patterns from different queries and sample sizes to get a roughly exponential progression of the number of patterns. We vary k from 1 to 10. The runtime is roughly linear in k and in the number of patterns. Note that this is significantly better than the theoretical worst-case of our algorithm $(O(n^k)$ where n is the number of patterns). The reason is that typically a large number of patterns is clearly inferior and will be pruned by our algorithm early on.

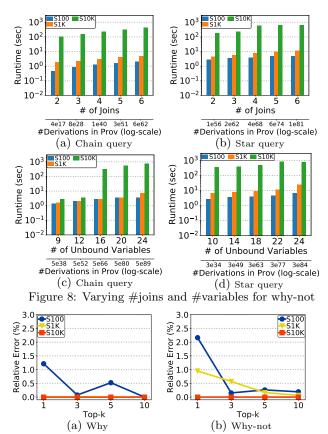


Figure 9: Quality metric error caused by sampling.

Query Complexity and Structure. In this experiment, we vary the query complexity in terms of number of joins and variables. We randomly generated synthetic queries whose join graph is either a star or a chain. We compute the top-3 patterns for why-not provenance. In Fig. 8a and 8b we vary the number of joins. The results confirm that our approach scales to very large provenance sizes (more than 10⁶⁰ derivations) regardless of join types. To evaluate the impact of the number of variables on performance, we use chain queries with 8-way joins and star queries with 5-way joins. We vary the number of variables bound to constants by the query from 1 to 16 (out of 25 variables). The head and join variables are never bound. The results shown in Fig. 8c and 8d confirm that our approach works well, even for queries with up to 24 unbound variables (provenance sizes of up to $\sim 10^{80}$).

9.2 Pattern Quality

We now measure the difference between the quality metrics approximated using sampling and the exact values when using full provenance. For why-not provenance where it is not feasible to compute full provenance, we compare against the largest sample size (S10k) instead.

Quality Metric Error. Fig. 9 shows the relative quality metric error for query r_1 over InvalidD_{100K} varying sample size and k. The error is at most $\sim 2\%$ and typically decreases in k. The results for other queries are presented in [21].

Summary Completeness. Fig. 10 shows the completeness scores of summaries returned by our approach for queries from Fig. 5. We measure this by calculating the upper bound

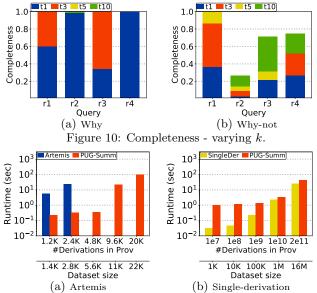


Figure 11: Performance comparisons for why-not

of completeness of the set of top-k patterns for each query as described in Sec. 8. For k=10, we achieve 100% completeness for why provenance and $\sim 75\%$ completeness for whynot except for r_2 (Fig. 10b) for which the relatively large number of distinct values for the domains of unbound variables prevents us from achieving better completeness scores.

9.3 Comparisons with other systems

We now compare our system against [12] (all-derivations) and a single-derivation approach implemented in our system. **Artemis.** The authors of [12] made their system **Artemis** available as a virtual machine (VM). We ran both systems

available as a virtual machine (VM). We ran both systems in this VM (4GB memory) and used Postgres as a backend since it is supported by both systems. We used a query from the VM installation that computes the names of witnesses (N) who saw a person with a particular cloth and hair color (C and H) perpetrating a crime of a particular type T.

$$\begin{split} \mathtt{CrimeDesc}(T,N,C,H) := \mathtt{CRIME}(T,S), \mathtt{WITNESS}(N,S), \\ \mathtt{SAWPERSON}(N,H,C), \mathtt{PERSON}(M,H,C), S > 97 \end{split}$$

We use the provenance question provided by Artemis which bounds all head variables. The original dataset is $\mathtt{CRIME}_{1.4K}$ which we scaled up to $\mathtt{CRIME}_{22K}.$ We use $\sim 10\%$ as the sample size (e.g., S2K for $\mathtt{CRIME}_{22K})$ and compute top-5 summaries. The result of this comparison is shown in Fig. 11a. Our system (PUG-Summ) outperforms Artemis by ~ 2 orders of magnitude for the two smallest datasets for which Artemis did not time out. Artemis returned the most general pattern (all placeholders) as the top-1 explanation:

p = (tresp., aarongolden, midnightblue, lavender, <math>S, M), S > 97

Unlike Artemis, PUG returned a summary that contains a pattern which covers $\sim 50\%$ of the provenance:

p' = (tresp., aarongolden, midnightblue, lavender, 98, M)

Single Derivation Approach. We implemented a simple single-derivation approach (SingleDer) in our system by applying $n_S = 1$. That is, the explanation is computed based on only one value from $\mathbb D$ for each unbound variable. We use

query r_1 from Fig. 5, sample size S1K, and compute a top-3 summary. As shown in Fig. 11b, SingleDer outperforms PUG-Summ about an order of magnitude for small datasets. The gap between the two approaches is less significant for larger datasets (more than 1M tuples).

10. RELATED WORK

Compact Representation of Provenance. The need for compressing provenance to reduce its size has been recognized early-on, e.g., [3, 7, 23]. However, the compressed representations produced by these approaches are often not semantically meaningful to users. More closely related to our work are techniques for generating higher-level explanations for binary outcomes [8, 30], missing answers [27], or query results [25, 31, 2] as well as methods for summarizing data or general annotations which may or may not encode provenance information [34]. Specifically, like [8, 30, 25, 31] we use patterns with placeholders. Some approaches use ontologies [27, 30] or logical constraints [25, 8, 31] to derive semantically meaningful and compact representations of a set of tuples. The use of constraints to compactly represent large or even infinite database instances has a long tradition [14, 17] and these techniques have been adopted to compactly explain missing answers [12, 24]. However, the compactness of these representations comes at the cost of computational intractability.

Missing Answers. The missing answer problem was first stated for query-based explanations (which parts of the query are responsible for the failure to derive the missing answer) in the seminal paper by Chapman et al. [6]. Most followup work [4, 5, 6, 28] is based on this notion. Huang et al. [13] first introduced an instance-based approach, i.e., which existing and missing input tuples caused the missing answer [12, 13, 18, 20]). Since then, several techniques have been developed to exclude spurious explanations and to support larger classes of queries [12]. As mentioned before, approaches for instance-based explanations use either the all-derivations (giving up performance) or the singlederivation approach (giving up completeness). In contrast, using summarizes we guarantee performance by compactly representing large amounts of provenance without forsaking completeness. Artemis [12] uses c-tables to compactly represent sets of missing answers. However, this comes at the cost of additional computational complexity.

11. CONCLUSIONS

We have presented an approach for efficiently computing summaries of why and why-not provenance. Our approach uses sampling to generate summaries that are guaranteed to be concise while balancing completeness (the fraction of provenance covered) and informativeness (new information provided by the summary). Thus, we overcome a severe limitation of prior work which sacrifices either completeness or performance. We demonstrate experimentally that our approach efficiently produces meaningful summaries of provenance graphs with up to 10^{80} derivations. In future work, we plan to investigate how to utilize additional information, e.g., integrity constraints, in the summarization process.

Acknowledgments

This work is supported in part by NSF Awards OAC-1640864 and OAC-1541450.

12. REFERENCES

- [1] M. Abramowitz and I. A. Stegun. Handbook of mathematical functions: with formulas, graphs, and mathematical tables, volume 55. Courier Corporation, 1965.
- [2] E. Ainy, P. Bourhis, S. Davidson, D. Deutch, and T. Milo. Approximated summarization of data provenance. In CIKM, pages 483–492, 2015.
- [3] M. K. Anand, S. Bowers, T. McPhillips, and B. Ludäscher. Efficient Provenance Storage over Nested Data Collections. In *EDBT*, pages 958–969, 2009.
- [4] N. Bidoit, M. Herschel, and K. Tzompanaki. Immutably answering why-not questions for equivalent conjunctive queries. In *TaPP*, 2014.
- [5] N. Bidoit, M. Herschel, K. Tzompanaki, et al. Query-Based Why-Not Provenance with NedExplain. In EDBT, pages 145–156, 2014.
- [6] A. Chapman and H. V. Jagadish. Why Not? In SIGMOD, pages 523–534, 2009.
- [7] A. Chapman, H. V. Jagadish, and P. Ramanan. Efficient Provenance Storage. In SIGMOD, pages 993–1006, 2008.
- [8] K. El Gebaly, P. Agrawal, L. Golab, F. Korn, and D. Srivastava. Interpretable and informative explanations of outcomes. PVLDB, 8(1):61–72, 2014.
- [9] K. E. Gebaly, G. Feng, L. Golab, F. Korn, and D. Srivastava. Explanation tables. *IEEE Data Eng. Bull.*, 41(3):43–51, 2018.
- [10] T. Green, G. Karvounarakis, and V. Tannen. Provenance semirings. In PODS, pages 31–40, 2007.
- [11] M. Herschel, R. Diestelkämper, and H. Ben Lahmar. A survey on provenance: What for? what form? what from? VLDB J., 26(6):881–906, 2017.
- [12] M. Herschel and M. Hernandez. Explaining Missing Answers to SPJUA Queries. PVLDB, 3(1):185–196, 2010
- [13] J. Huang, T. Chen, A. Doan, and J. F. Naughton. On the provenance of non-answers to queries over extracted data. *PVLDB*, 1(1):736–747, 2008.
- [14] T. Imieliński and W. Lipski Jr. Incomplete Information in Relational Databases. JACM, 31(4):761–791, 1984.
- [15] Y. Ioannidis. The history of histograms (abridged). In VLDB, pages 19–30, 2003.
- [16] S. Köhler, B. Ludäscher, and D. Zinn. First-order provenance games. In In Search of Elegance in the Theory and Practice of Computation, pages 382–399. Springer, 2013.
- [17] G. M. Kuper, L. Libkin, and J. Paredaens, editors. Constraint Databases. Springer, 2000.
- [18] S. Lee, S. Köhler, B. Ludäscher, and B. Glavic. A SQL-middleware unifying why and why-not provenance for first-order queries. In *ICDE*, pages 485–496, 2017.
- [19] S. Lee, B. Ludäscher, and B. Glavic. Provenance summaries for answers and non-answers. *PVLDB*, 11(12):1954–1957, 2018.
- [20] S. Lee, B. Ludäscher, and B. Glavic. Pug: a framework and practical implementation for why and why-not provenance. VLDB J., pages 1–25, 2018.

- [21] S. Lee, B. Ludäscher, and B. Glavic. Approximate summaries for why and why-not provenance (extended version). Technical report, https://arxiv.org/abs/2002.00084, 2020.
- [22] S. Lee, X. Niu, B. Ludäscher, and B. Glavic. Integrating approximate summarization with provenance capture. In *TaPP*, pages 2–2, 2017.
- [23] D. Olteanu and J. Závodný. On factorisation of provenance polynomials. In *TaPP*, 2011.
- [24] S. Riddle, S. Köhler, and B. Ludäscher. Towards constraint provenance games. In *TaPP*, 2014.
- [25] S. Roy and D. Suciu. A formal approach to finding explanations for database queries. In SIGMOD, pages 1579–1590, 2014.
- [26] V. Tannen. Provenance analysis for FOL model checking. ACM SIGLOG News, 4(1):24–36, 2017.
- [27] B. ten Cate, C. Civili, E. Sherkhonov, and W.-C. Tan. High-level why-not explanations using ontologies. In PODS, pages 31–43, 2015.
- [28] Q. T. Tran and C.-Y. Chan. How to conquer why-not questions. In *SIGMOD*, pages 15–26, 2010.
- [29] E. Von Collani and K. Dräger. Binomial distribution handbook for scientists and engineers. Springer Science & Business Media, 2001.
- [30] X. Wang, X. L. Dong, and A. Meliou. Data x-ray: A diagnostic tool for data errors. In SIGMOD, pages 1231–1245, 2015.
- [31] E. Wu and S. Madden. Scorpion: Explaining away outliers in aggregate queries. PVLDB, 6(8):553–564, 2013.
- [32] Y. Wu, A. Haeberlen, W. Zhou, and B. T. Loo. Answering why-not queries in software-defined networks with negative provenance. In *Proceedings of the Twelfth ACM Workshop on Hot Topics in Networks*, page 3. ACM, 2013.
- [33] Y. Wu, M. Zhao, A. Haeberlen, W. Zhou, and B. T. Loo. Diagnosing missing events in distributed systems with negative provenance. In SIGCOMM, pages 383–394, 2014.
- [34] D. Xiao and M. Y. Eltabakh. Insightnotes: Summary-based annotation management in relational databases. In SIGMOD, pages 661–672, 2014.